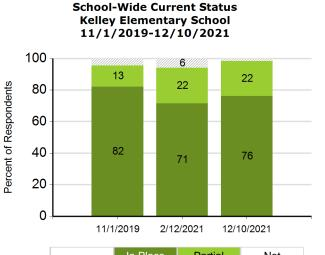
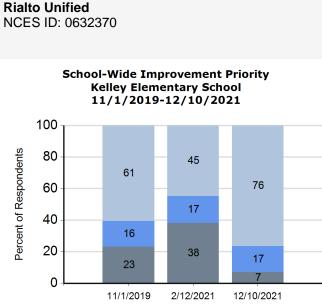
Self-Assessment Survey Total Score

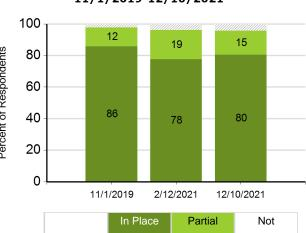
Kelley Elementary School NCES ID: 063237004993 Rialto, California



| | In Place | Partial | Not |
|------------|----------|---------|-----|
| 11/1/2019 | 82% | 13% | 5% |
| 2/12/2021 | 71% | 22% | 6% |
| 12/10/2021 | 76% | 22% | 2% |



| | High | Medium | Low |
|------------|------|--------|-----|
| 11/1/2019 | 23% | 16% | 61% |
| 2/12/2021 | 38% | 17% | 45% |
| 12/10/2021 | 7% | 17% | 76% |



86%

78%

80%

Non-Classroom Current Status Kelley Elementary School 11/1/2019-12/10/2021

12%

19%

15%

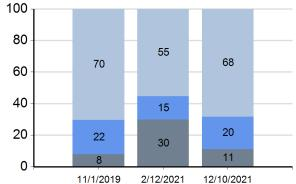
Percent of Respondents

2%

4%

4%

Non-Classroom Improvement Priority Kelley Elementary School 11/1/2019-12/10/2021



2/12/2021 12/10/2021

| | High | Medium | Low |
|------------|------|--------|-----|
| 11/1/2019 | 8% | 22% | 70% |
| 2/12/2021 | 30% | 15% | 55% |
| 12/10/2021 | 11% | 20% | 68% |

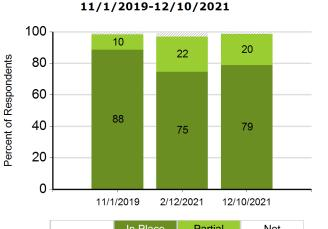
Percent of Respondents

11/1/2019

2/12/2021

12/10/2021

Self-Assessment Survey Total Score

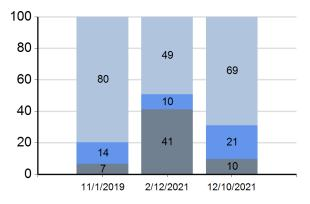


Classroom Current Status

Kelley Elementary School

| | In Place | Partial | Not |
|------------|----------|---------|-----|
| 11/1/2019 | 88% | 10% | 2% |
| 2/12/2021 | 75% | 22% | 3% |
| 12/10/2021 | 79% | 20% | 2% |

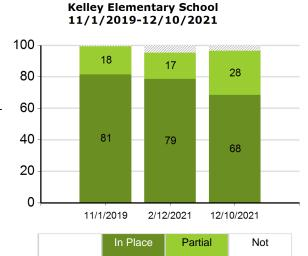
Classroom Improvement Priority Kelley Elementary School 11/1/2019-12/10/2021



Percent of Respondents

Percent of Respondents

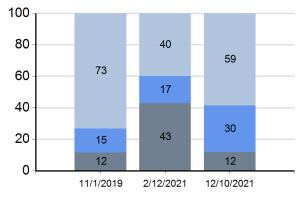
| | High | Medium | Low |
|------------|------|--------|-----|
| 11/1/2019 | 7% | 14% | 80% |
| 2/12/2021 | 41% | 10% | 49% |
| 12/10/2021 | 10% | 21% | 69% |



Individual Current Status

| | In Place | Partial | NOL |
|------------|----------|---------|-----|
| 11/1/2019 | 81% | 18% | 1% |
| 2/12/2021 | 79% | 17% | 5% |
| 12/10/2021 | 68% | 28% | 4% |

Individual Improvement Priority Kelley Elementary School 11/1/2019-12/10/2021



| | High | Medium | Low |
|------------|------|--------|-----|
| 11/1/2019 | 12% | 15% | 73% |
| 2/12/2021 | 43% | 17% | 40% |
| 12/10/2021 | 12% | 30% | 59% |